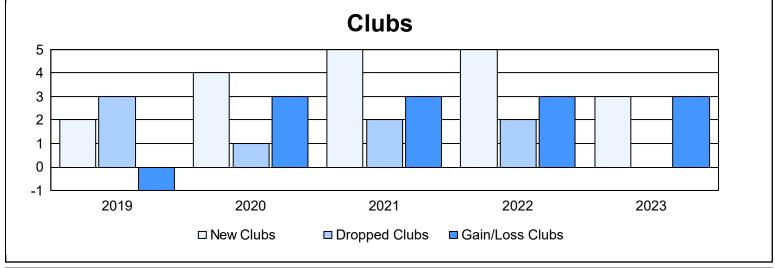
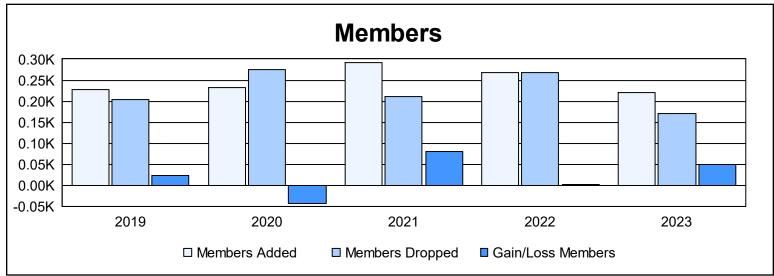
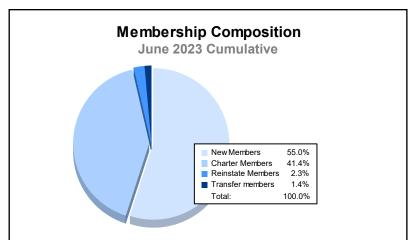
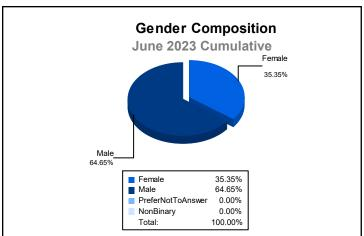
District 403 A1 As of June 2023 Cumulative

Year	New Clubs	Dropped Clubs	Gain/ Loss Clubs	New Members	Charter Members	Reinstate Members	Transfer Members	Total Member Added	Total Members Dropped	Gain/ Loss Members
2018-2019	2	3	-1	153	52	20	2	227	204	23
2019-2020	4	1	3	93	124	10	6	233	276	-43
2020-2021	5	2	3	118	153	20	0	291	210	81
2021-2022	5	2	3	117	146	5	1	269	268	1
2022-2023	3	0	3	121	91	5	3	220	170	50
Average	4	2	2	120	113	12	2	248	226	22









MBR0065 Page 2 of 2 5/10/2024 0:27:57PM